

PRODUCT SPECIFICATION

STAINLESS STEEL WALK-THRU WINDSHIELD LATCH



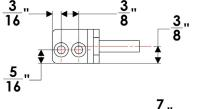


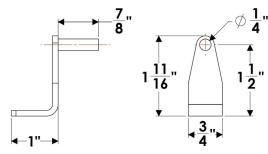


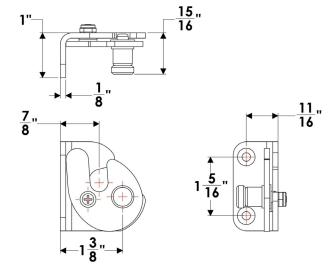
Outfit your boat with the most durable specialty hardware on the market. The Walk-Thru Windshield Latch is designed and engineered for high performance and manufactured from the best marine-grade stamped stainless steel.

FEATURES & BENEFITS

- Stamped stainless steel
- Attaches to front deck and windshield door
- Positive spring lock feature holds door securely in the open position















PART NUMBER

Walk-Thru Windshield Latch